

REVITALISE YOUR LIFT

All lifts need to be thoroughly modernised eventually – even if they have been properly maintained.

After about 10 years, parts wear out and repairs can become more expensive, and you might even have problems finding spares. If your lift has been in service for 25 years or more, it's also likely that it isn't as reliable or safe as it could be.

Older lifts also use a lot more electricity than modern equipment and contain outdated technology. They might not level accurately with landing floors any more, which can cause people to trip or fall. An aging and unreliable lift can even have an impact on the value of your building. After 25 years and 10,000 kilometres*, is it time to think about giving your lift a new lease on life?

SAVE MONEY AND IMPROVE SAFETY AND RELIABILITY AT THE SAME TIME

KONE ReSolve™ DX is a comprehensive controller modernisation solution that can significantly cut your lift's operating costs and also improve its reliability. With fewer repairs and much lower energy consumption, you can save a considerable amount of money over the lift's lifetime. KONE ReSolve DX also improves safety and accessibility by making sure your lift levels accurately with landing floors, preventing people from tripping on the lift sill.

* Traction lift, based on residential building usage of 25 years, 54,750 starts/year, 8 metres travel/start.





KEY SPECIFICATIONS	API ready	Connected	Max. speed	Max. travel	Max. floors	Max. group size
KONE ReSolve™ 200 DX Cost-efficient upgrade solution for low-rise buildings with traction lifts.	~	~	1.0 m/s	70 m	16	6
KONE ReSolve™ 400 DX Flexible upgrade solution for mid-rise buildings	~	~	2.5 m/s	100 m	32	6
KONE ReSolve TM 800 DX Tailored upgrade solution for high-rise buildings with demanding people-flow requirements	~	~	6.0 m/s	250 m	63	12

The fast and flexible way to improve safety, performance, and energy efficiency

We offer KONE ReSolve DX for all building types. We modernise your lift's electrification system, specifically the controller. A KONE ReSolve DX modernisation also brings peace of mind with an optional two-way KONE Remote Monitoring communication system that connects passengers with the nearest KONE Customer Care Center in the event of an emergency.

Durable components that last a lifetime

KONE ReSolve DX components are designed to be robust and reliable. The fully encapsulated circuit boards reduce the risk of electrostatic discharge and prevent dust and foreign objects from causing faults. The modernisation also introduces a modern safety system that automatically identifies faults at the switch level. The system includes a graphical display to make it easier and faster for engineers to diagnose problems.

Save power, save money

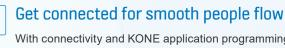
For traction lifts, KONE ReSolve DX uses Variable Voltage, Variable Frequency (V3F) drive control to significantly reduce energy consumption. For both traction and hydraulic lifts, you can make even greater energy savings with advanced standby features that power down certain functions when the lift is not in use.

A NEW ERA OF LIFT EXPERIENCE

In an increasingly digitalised world, everything is connected – and lifts are no exception. With the KONE ReSolve™ DX solution you can create a completely new kind of lift experience.

KONE ReSolve™ DX is a comprehensive controller modernisation solution that can significantly cut your lift's operating costs and also improve its reliability. With fewer repairs and much lower energy consumption, you can save a considerable amount of money over the lift's lifetime. KONE ReSolve™ DX also improves safety and accessibility by making sure your lift levels accurately with landing floors, preventing people from tripping on the lift sill.

It's an easily upgradable solution, that enables the building to evolve and increases its value, lifetime and attractiveness. Contact your local KONE sales representative to find out more.



With connectivity and KONE application programming interfaces (APIs) you can make your lift smarter and more desirable with new people flow solutions and value-adding services from KONE and our partners. By upgrading an existing lift you can both optimise people flow and operational efficiency and make sure your property is ready to take advantage of future smart-building technologies.

Redefine the user experience

With real-time information for passengers, an engaging multisensory user experience, and other smart building applications, you can redefine lift rides in your building and improve everyday convenience with enhanced accessibility and equipment availability.

Plan for success with KONE as your partner

As your experienced partner for smarter buildings, we can help you manage your property more efficiently with valuable insights into end-user behaviour that can be used to continuously optimise people flow and improve the user experience.

Easy to upgrade


Connectivity gives you the possibility to upgrade in the future as your needs change by adding new connected services and features whenever you need them.

Best-in-class eco-efficiency

Save energy and cut your building's carbon footprint with our lighting and standby solutions.

Upgrade performance and reliability

By refreshing your lift's mechanical and electrical components you can significantly improve its performance and reliability.





FUTURE-PROOF YOUR BUILDING WITH CONNECTIVITY

We have added connectivity to make the KONE ReSolve™ DX solution smarter to optimises people flow and enables increased operational efficiency.

Connected people flow means your lift solution never stands still, it's easy to upgrade – evolving with your building, adding value, and increasing the attractiveness of the property to prospective tenants.

To bring you peace of mind in the digital world, cybersecurity and privacy are designed into our digital services and connections. Monitoring our digital environments around the clock helps us take proper care of them for you now and in the future.





KONE RESOLVE™ DX INCLUDES:

- 1 KONE ReSolve™ DX controller cabinet
- 2 Existing hoisting machinery interface
- 3 Positioning system
- 4 Door operator interface
- 5 Signalisation
- 6 KONE Remote Monitoring (optional)

UPGRADE WITHOUT THE PLAN FOR SUCCESS WITH KONE AS YOUR PARTNER HASSLE Continuously optimise people flow and improve the On time and on budget, with no surprises and no user experience in your building with the assistance unexpected costs - that's our promise. We take care of an experienced partner. We can help you make of everything, from planning the project to updating your lift. We'll also provide technical and safety your building smarter and more efficient with information and training when we hand it over to valuable insights based on a holistic view of end-user behaviour and people flow. you, as well as provide support with any third-party inspections required. We can also make sure your lift We work with an ecosystem of partners to provide operates reliably and safely for its entire lifespan with new services and solutions, and through our People a customised KONE Care™ preventive maintenance

package.

Flow Planning and Consulting service we can ensure

that everyone is able to move smoothly and safely

around your building. We can also help you make better investment planning decisions based on

solid data, and provide sustainable technologies,

materials, and services that contribute to credits

schemes.

and certifications for green-building accreditation

FOUR EASY STEPS TO AN UPGRADED LIFT



1 Fact-finding

- We'll carry out a detailed site survey to learn more about what kinds of upgrades would be best for your lift and building.
- As part of this process we'll talk to the key stakeholders to find out what they want to get out of the project.



Recommendation and estimate

- You'll get a clear recommendation about what to upgrade based on your needs and our expert opinion.
- We'll provide a detailed schedule and cost breakdown so you know what to budget and how long the project will take.



Execution

- Once the project is under way a KONE project manager will be responsible for quality checks and supervision throughout the process.
- We'll keep everyone fully informed about the schedule and progress of the work via KONE InfoMod information boards in the lobby.



Ongoing maintenance and care

- We can create a tailored KONE Care™ maintenance plan for your equipment to keep it running safely and smoothly.
- With KONE 24/7 Connected Services we can monitor your equipment around the clock and take proactive action to prevent potential problems from causing a breakdown.

KONE provides innovative and eco-efficient solutions for lifts, escalators, automatic building doors* and the systems that integrate them with today's intelligent buildings.

We support our customers every step of the way; from design, manufacturing and installation to maintenance and modernisation. KONE is a global leader in helping our customers manage the smooth flow of people and goods throughout their buildings.

Our commitment to customers is present in all KONE solutions. This makes us a reliable partner throughout the life cycle of the building. We challenge the conventional wisdom of the industry. We are fast, flexible and we have a well-deserved reputation as a technology leader, with such innovations as KONE MonoSpace® DX, KONE NanoSpace™ and KONE UltraRope®.

KONE employs close to 57,000 dedicated experts to serve you globally and locally.

KONF PLC

Head office

KONE Plc Global House, Station Place, Fox Lane North Chertsey, Surrey, KTIG 9HW

Tel. +44 (0) 3451 999 999

www.kone.co.uk

KONE IRELAND

Head office

KONE Ireland Limited G7 Calmount Business Park Calmount Avenue Ballymount Dublin D12 NP64

Dublin office: +353 (0) 1429 6200 Belfast office: +44 (0) 2890 735900

www.kone.ie

This publication is for general informational purposes only and we reserve the right at any time to alter the product design and specifications. No statement this publication contains shall be construed as a warranty or condition, express or implied, as to any product, its fitness for any particular purpose, merchantability, quality or representation of the terms of any purchase agreement. Minor differences between printed and actual colours may exist. KONE MonoSpace® DX, KONE EcoDisc®, KONE Care® and People Flow® are registered trademarks of KONE Corporation. Copyright © 2019 KONE Corporation.

^{*} not available in Ireland